

The Altemus Company

1537 Pontius Avenue, Los Angeles, CA 90025 | 310-478-7727

Available SF 12,200 SF **Industrial For Lease Building Size** 38,850 SF



Address: 10451 W Jefferson Blvd, Culver City, CA 90232

Cross Streets: W Jefferson Blvd/Jordan Way

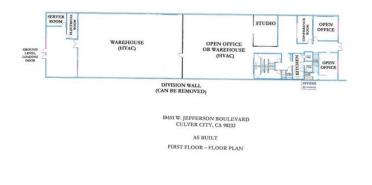
Hard to Find Industrial/Flex Property Located in The Heart of Culver City Perfect for A Variety of Light Industrial/Flex Uses Identity/Visibility Along Jefferson Blvd 3,950 SF of Office & ±8,250 SF of Whse/Flex Area 12'x12' Ground Level Loading Door

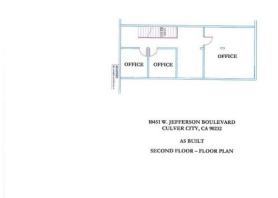
Lease Rate/Mo:	\$25,620	Sprinklered:	Yes	Office SF / #:	3,950 SF
Lease Rate/SF:	\$2.10	Clear Height:	12'-13'	Restrooms:	3
Lease Type:	Industrial Gross / Op. Ex: \$0.05	GL Doors/Dim:	1 / 12'x12'	Office HVAC:	Heat & AC
Available SF:	12,200 SF	DH Doors/Dim:	0	Finished Ofc Mezz:	1,000 SF
Minimum SF:	12,200 SF	A: 400 V: 0: 3 W:		Include In Available:	No
Prop Lot Size:	POL	Construction Type:	Masonry	Unfinished Mezz:	0 SF
Term:	Acceptable to Owner	Const Status/Year Blt:	Existing / 1954	Include In Available:	No
Sale Price:	NFS			Possession:	60 Days
Sale Price/SF:	NFS	Whse HVAC:	Yes	Vacant:	No
Taxes:		Parking Spaces: 27	/ Ratio: 2.2:1/	To Show:	Call broker
Yard:	No	Rail Service:	No	Market/Submarket:	LA West
Zoning:	IG	Specific Use:	Flex/R&D	APN#:	
Listing #:	33732572	Listing Date:	02/01/2023		









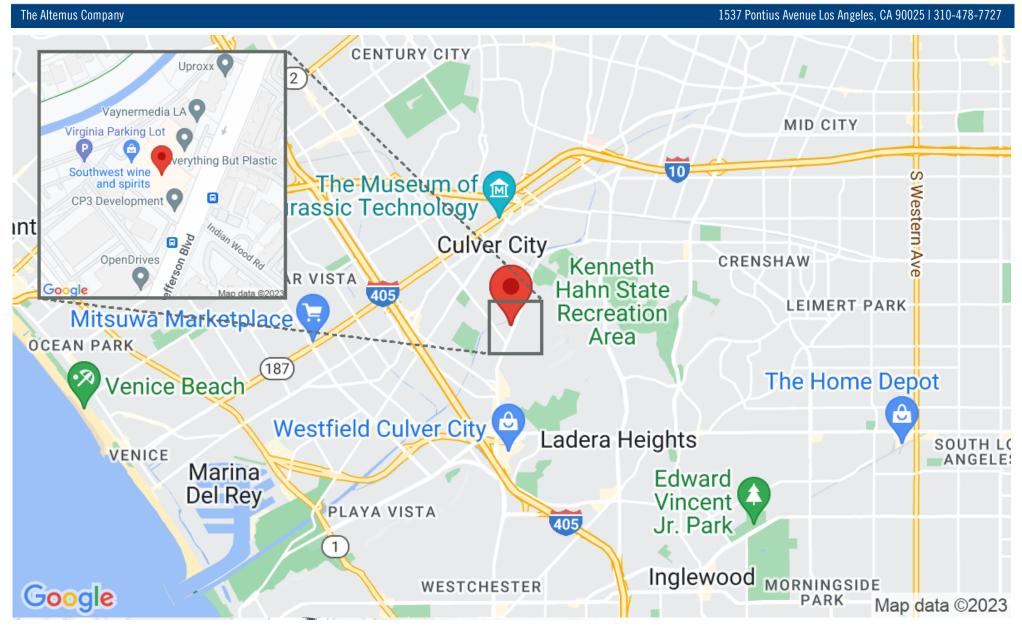






10451-10463 W Jefferson Blvd







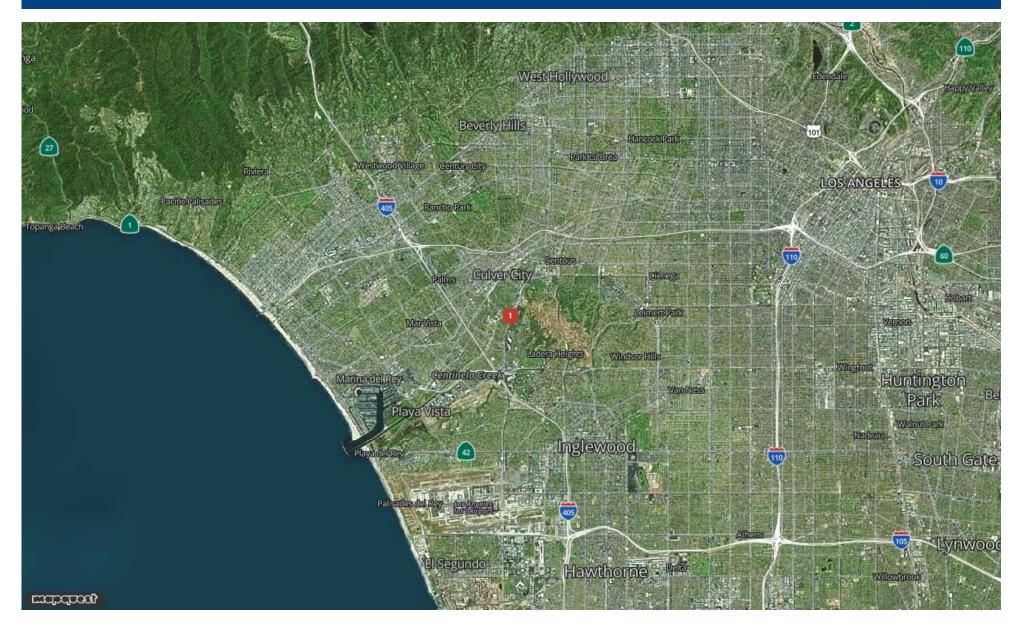
Justin Altemus justin@altemuscompany.com 310-478-7729 MOODY'S Catylist

Report for 10451 - 10463 W Je...



The Altemus Company

1537 Pontius Avenue Los Angeles, CA 90025 | 310-478-7727







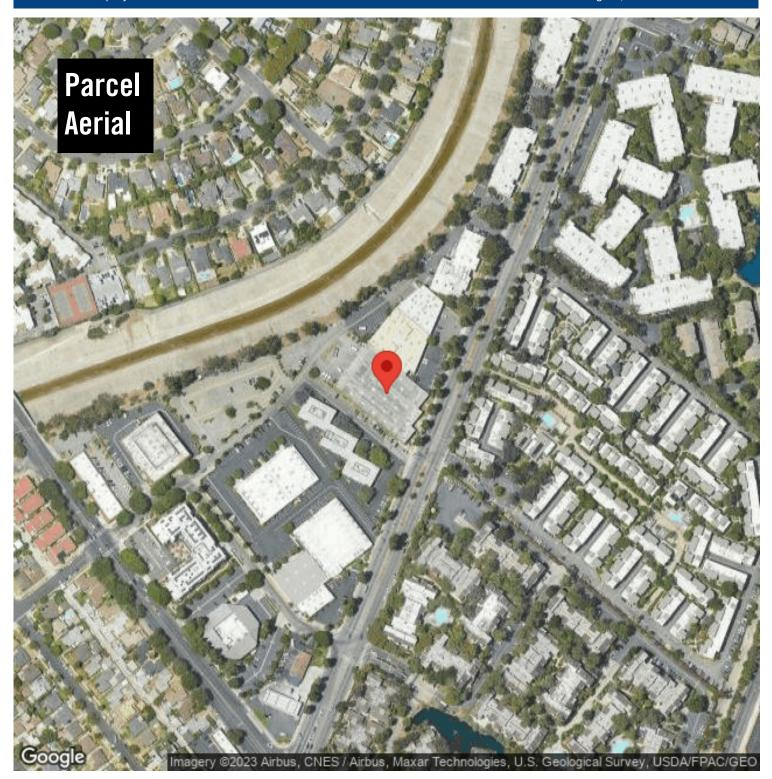


10451-10463 W Jefferson Blvd



The Altemus Company

1537 Pontius Avenue Los Angeles, CA 90025 | 310-478-7727



10451-10463 W Jefferson Blvd

10451-10463 W Jefferson Blvd Culver City, CA 90232



